

**Andrea Harries** 





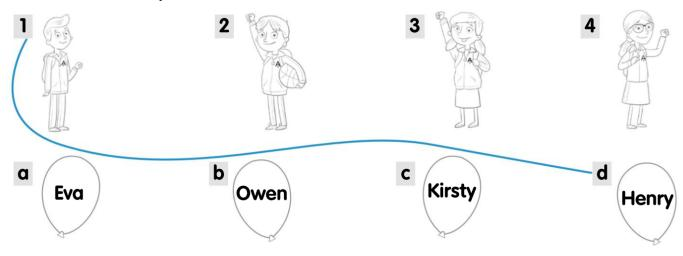
# Contents

	Unit	
	Welcome	p4
1	In the wild	p8
2	My busy week	p18
3	Our things	p28
4	Out and about	p38
5	Sun and snow	p48
	Mid-year review	p58
6	Stay safe	p62
7	Seasons of fun	p72
8	How food grows	p82
9	Let's look inside	p92
10	Fantastic weekends	p102
	End-of-year review	p112
	My progress	p116
	Grammar reference	p118
	Phonics word list	p128

# Welcome

### **Lesson 1** Meet the Academy Stars

Match and complete.




- **1** Henry and \_\_\_\_\_ are brother and sister.
- 2 Owen and \_\_\_\_\_ are brother and sister.
- 2 Read and colour the pictures in Activity 1.
  - 1 Henry has got brown hair.

- **3** Eva has got a purple bag.
- **2** Owen has got an orange ball.
- **4** Kirsty has got blonde hair.
- 3 Praw a picture of you. Write your name. Read and complete.




2 I'm \_\_\_\_\_ seven eight nine



- **3** I've got \_\_\_\_\_ hair. red blonde black brown
- 4 I can \_\_\_\_\_\_ sing swim ride a bike play tennis
- **5** I like \_\_\_\_\_\_ horses ice cream presents

#### 1 Read and write the name.



**1** She can paint.

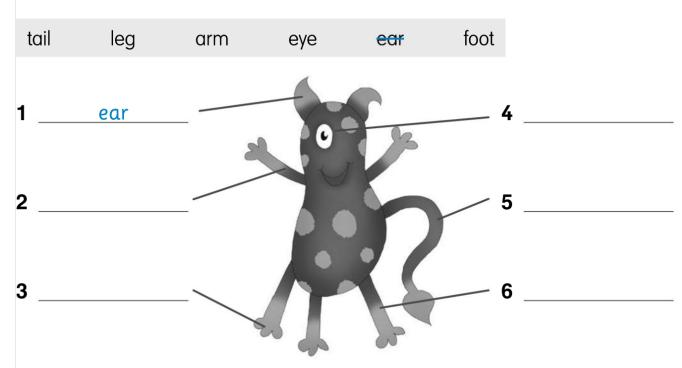
Katy

- **2** She can jump.
- 3 He can ride a bike.
- 4 He can climb trees.

#### 

- 1 Can you jump? Yes, I can. / No, I can't.
- 2 Can you paint? Yes, I can. / No, I can't.
- 3 Can you ride a bike? Yes, I can. / No, I can't.
- 4 Can you climb trees? Yes, I can. / No, I can't.

#### 3 Look and label.



## **Lesson 2** Vocabulary

#### Find and write.

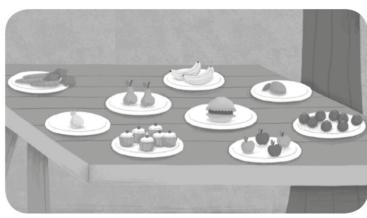
f	i	٧	е	h	d	g	0
р	t	е	n	m	n	S	n
е	i	g	h	t	_	е	e
С	q	0	r	У	b	٧	W
t	h	r	е	е	X	е	t
W	i	S	f	٧	S	n	W
j	f	0	U	r	i	е	0
n	i	n	е	U	X	t	а



There are

### Look, count and write.

There is



- **1** There is one burger. **2** \_\_\_\_\_ apples. **3** \_\_\_\_\_ cakes. **4** \_\_\_\_\_ mango. **5** \_\_\_\_\_\_ tomatoes. **6** \_\_\_\_\_\_ onion.
- What about you? Read and circle. 3
  - 1 I like / don't like onions.
  - **2** I **like / don't like** carrots.

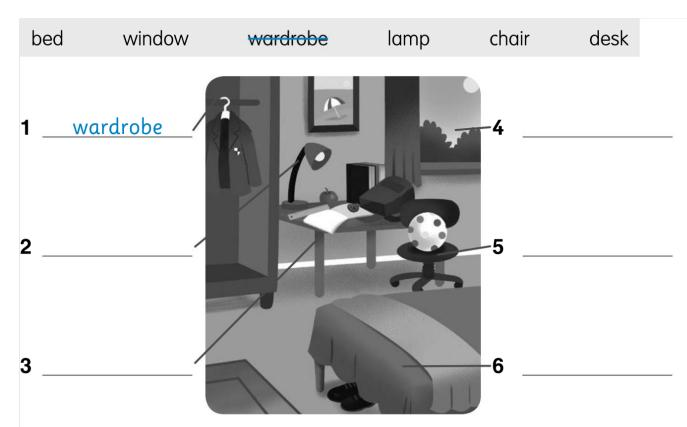
- 3 I like / don't like bananas.
- 4 I like / don't like cakes.







#### 1 Look and label.



# 2 Look at the picture in Activity 1, read and circle.

- **1** The bag is **in / on** the desk.
- 2 The shoes are **next to / under** the bed.
- **3** The jacket is **in / on** the wardrobe.
- 4 The desk is **next to / under** the window.

#### 3 Read and match.

- 1 What's your name?
- 2 Where's the apple?
- **3** How many books are there?
- 4 Can you climb trees?
- **5** Have you got a sister?
- 6 Do you like ice cream?

- **a** Yes, I do. I love ice cream.
- **b** Yes, I have. Her name is Eva.
- **c** I'm Owen.
- **d** Three.
- e Yes, I can.
- f It's on the desk.

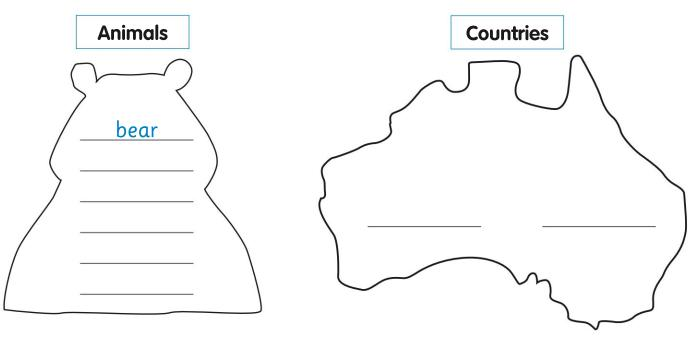
# In the wild

## **Lesson 1** Vocabulary

1 Find and circle eight words.



2 Write words from Activity 1.



- 3 Read and circle the correct picture.
  - **1** It has got a long tail and can jump.



b

**3** It's black and white. It can climb trees.

a



h



2 It's green and can swim in the water.



b



**4** It's big, has got four legs and a short tail.






b




#### **Lesson 2** Grammar time

#### 1 was Look and read. Write *yes* or *no*. There is one example.



# 2 Read and circle A or B.





- 1 There are some crocodiles. There aren't any camels.

  A /B
- 2 There aren't any elephants and there aren't any pandas. A / B
- **3** There are some kangaroos. There aren't any pandas. **A / B**
- 4 There is a camel. There aren't any kangaroos. A / B
- **5** There aren't any tigers. There are some pandas. **A / B**
- 6 There's a bear and a camel. A / B

#### Lesson 3

#### **Grammar focus**

1 Look, read and match to make true sentences.

1 There — are some elephants.

2 There aren't any crocodiles.

**3** There are some wolves.

There aren't any bears.



2 Look at the picture in Activity 1. Read and complete.

are some aren't any

1 There <u>are some</u> tigers.

**2** There \_\_\_\_\_ dogs.

**3** There \_\_\_\_\_ kangaroos.

**4** There \_\_\_\_\_\_ bears.

**5** \_\_\_\_\_\_ pandas.

**6** \_\_\_\_\_\_ foxes.

**3 2** Write sentences about your country.

In \_\_\_\_\_\_, \_\_\_\_\_