

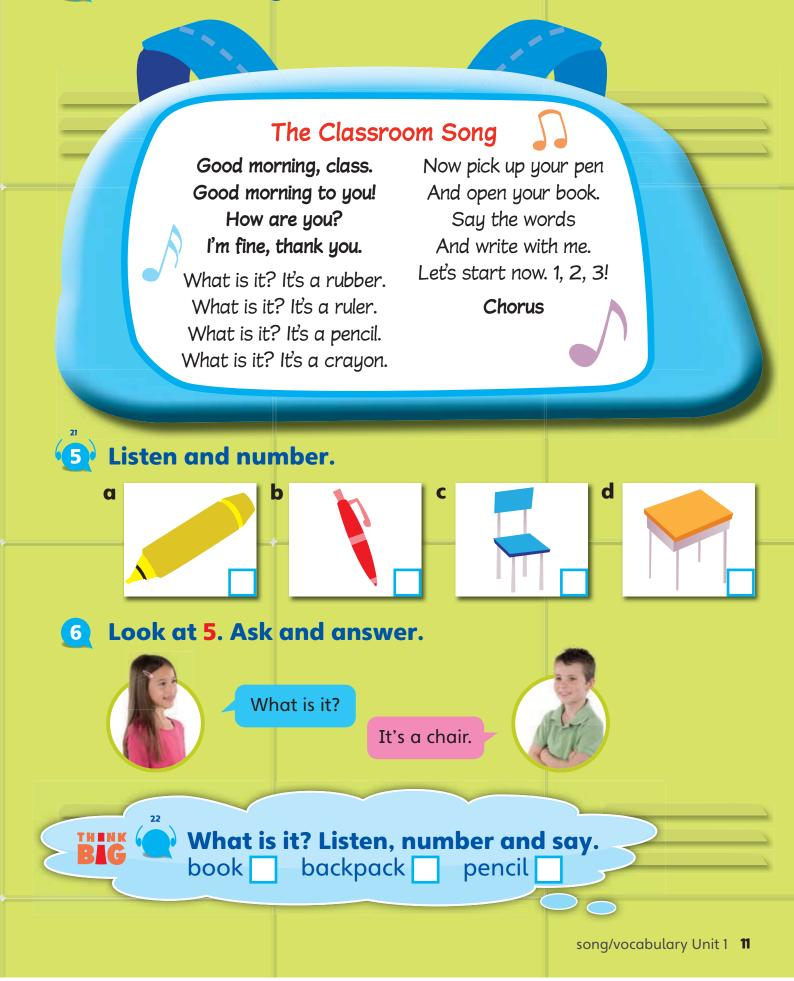
Contents

Welcome to Class! pp. 4-9Class open risis shall Control purp NumI Good Morning, Class! pp. 10-25Class control control gran other other other sizeI Good Morning, Class! pp. 10-25Class control gran other other other sizeI My Family pp. 26-41Family rand size	dent, teacher, window issroom language: clap your hands, close your book, en your book, pick up your pencil, point to the door, se your hand, sit down, stand up, turn around appes: circle, heart, rectangle, square, star, triangle lors: black, blue, brown, green, gray, orange, pink, rple, red, white, yellow mbers: 1–15 issroom items: backpack, book, chair, crayon, desk, iser, marker, pen, pencil, ruler mily members: brother, dad, grandpa, grandma, indparents, mom, parents, sister her: photo album rts of the body: arm, ear, eye, finger, foot/feet, hand, ad, leg, mouth, neck, nose, toe e: big, long, short, small her: hair its 1–3 Exam Preparation pp. 62–63	Hello! What's your name? I'm Goodbye! How are you? I'm fine, thanks. What is it? It's a triangle. Is it a square? No./Yes. What color is it? It's blue. It's a blue circle. What's your favorite color? My favorite color is How many? How old are you? I'm What are they? They're green pens. Stand up! Raise your hand! Don't talk! Who's he? He's my brother. Who are they? They're my sisters. How many brothers do you have? I have two brothers. This is my dad. These are my parents. Her name's Megan. Do you have big eyes? Yes, I do. Does he have short hair? No, he doesn't. He has long hair. It's a desk. It's an eraser. They're crayons.
Good Morning, Class! pp. 10-25eras erasMy Family pp. 26-41Family grav other size otherMy BodyPart head size other	nily members: brother, dad, grandpa, grandma, indparents, mom, parents, sister ner: photo album rts of the body: arm, ear, eye, finger, foot/feet, hand, id, leg, mouth, neck, nose, toe e: big, long, short, small ner: hair	What are they? They're green pens. Stand up! Raise your hand! Don't talk! Who's he? He's my brother. Who are they? They're my sisters. How many brothers do you have? I have two brothers This is my dad. These are my parents. Her name's Megan. Do you have big eyes? Yes, I do. Does she have long hair? Yes, she does. Does he have short hair? No, he doesn't. He has long hair. It's a desk. It's an eraser.
2 My Family pp. 26-41 3 My Body Part Size Oth	ndparents, mom, parents, sister ner: photo album r ts of the body: arm, ear, eye, finger, foot/feet, hand, Id, leg, mouth, neck, nose, toe e: big, long, short, small ner: hair	Who are they? They're my sisters. How many brothers do you have? I have two brothers. This is my dad. These are my parents. Her name's Megan. Do you have big eyes? Yes, I do. Does she have long hair? Yes, she does. Does he have short hair? No, he doesn't. He has long hair. It's a desk. It's a desk.
Size Oth	ad, leg, mouth, neck, nose, toe e: big, long, short, small her: hair	Doe's she have long hair? Yes, she does. Does he have short hair? No, he doesn't. He has long hair. It's a desk. It's an eraser.
	its 1–3 Exam Preparation pp. 62–63	
Checkpoint Units 1–3 pp. 58–61 Unit		
	thing items: blouse, boots, dress, gloves, hat, jacket, nts, shirt, shoes, shorts, skirt, socks, T-shirt	What are you wearing? I'm wearing a green hat. What's she wearing? She's wearing red pants. How old are you? I'm seven. How old is she? She's nine. How old are they? They're ten.
5 Busy at Home drini read	me activities: brushing my teeth, combing my hair, nking, eating, getting dressed, making lunch, playing, ding, sleeping, taking a bath, talking on the phone, shing	What are you doing? I'm talking on the phone. What's he doing? He's eating. What color is it? It's green. What color are they? They're red.
On the Farm	imals: cat, chicken, cow, dog, duck, frog, goat, horse, .ep, turtle tions: eating, flying, jumping, running	What's the goat doing? It's eating. What are the chickens doing? They're running. This is my mom. Her name's Emma.
Checkpoint Units 4–6 pp. 112–115 Unit	its 4–6 Exam Preparation pp. 116–117	
Partu Time	od: cake, chicken, fries, fruit, ice cream, juice, milk, ita, pizza, salad, water ys of the week	What do you have? I have salad. What does she have? She has milk. We don't eat cake. She doesn't sleep in a chair.
Fun and Games	/s: action figure, ball, bike, blocks, cars, doll, game, ne, puppet, stuffed animal, train miture: couch, shelf, table, toy box	Where's the ball? It's in the toy box on the shelf. Where are the blocks? They're under the desk. Is there a cake? Yes, there is. Are there fries? No, there aren't. There are sandwiches.
	tion words: catching, dancing, hitting, jumping rope, sing, riding, singing, skating, throwing	Is she singing? Yes, she is. Are they dancing? No, they aren't. You like horses. You don't like frogs. He likes fruit. He doesn't like salad.
Checkpoint Units 7–9 pp. 166–169 Unit	its 7–9 Exam Preparation pp. 170–171	
Young Learners English Practice Starters pp. 172–180		
Cutouts pp. 181–185 Big English Song p. 187		

LIL/Culture	Values	Phonics	I can
	a 11.		
Math: School possessions notebook, pencil case, pencil sharpener, tablet	Be polite. Thank you.	a, t, p, n an, ant, at	name classroom objects. talk about the things I have and about rules.
How many pencils do you have? I have three pencils.	You're welcome.	tan, tap	be polite.
Around the World: Classrooms	Please sit down.	pan, pant, pat	inde poster
		nap	
Social Science: Gender	Help your family.	i, s, b, d	talk about my family.
oaby, best friend, boy, girl, love, man, woman	Can I help you?	in, is, it, pin	say how many brothers and sisters I have.
This woman is my mom.	Yes, thank you.	sad, sit	ask to help my family.
This girl is my sister. This is my sister.	Please help me.	bad, bat	
Around the World: Families	OK. I can help you.	dad, dip	
Science: The senses	Keep clean.	e, c, g, m	name one or more parts of the body.
cake, flower, guitar, hear, ice cream, picture, see, smell, taste, teddy bear, TV	Wash with soap.	pen, pet	talk about my senses.
I see/taste/hear/smell with my	Rinse with water.	cap, cat	say how I keep clean.
Around the World: Flags	Dry your hands.	gas, get, wig	
		map, mat	
	·		
Social Science: Weather and clothing	Respect all cultures.	o, k, ck	say what people are wearing and their age.
cold, desert, dry, hot, jungle, mountains, wet	They're wearing traditional clothes	dog, on, pot	talk about clothes.
It's cold in the mountains. I'm wearing a jacket.	from Guatemala.	kid, kite	respect all cultures.
Around the World: Funny hats		kick, neck, pick, sock	
Art: Shapes	Help at home.	u, f, ff	talk about home activities.
apartment, circle, houseboat, lighthouse, rectangle,	He's washing the dishes.	run, sun, up	name shapes in homes and describe things.
square, yurt	She's drying the dishes.	fan, fog, fun	talk about helping at home.
Around the World: Homes	She's cleaning her room.	off, puff	
bathroom, bedroom, comfortable, dining room, kitchen, living room, motor home, trailer park	She's helping her parents.		
e stal e ta ca Paka anticata	De star te sette els		
Social Science: Baby animals calf, chick, kitten, puppy	Be nice to animals. feeding, walking	r, h, j red. rock. run	talk about what animals and baby animals are doing.
A baby chicken is called a chick.	I'm feeding the chicks.	hat, hen, hut	talk about possessions.
Around the World: Pets	The feeling the chicks.	jam, jet, job	say how to be nice to animals.
canary, hamster, mouse, pet, snake		Jann, jet, jez	
Column Council and a site for all	Entations mode a days		toll about most find
Science: Sweet and salty food chips, chocolate, cookies, fries, salt, salty, sugar,	Eat three meals a day. I eat breakfast every day.	l, ll, v, w leg, let	talk about party food. ask and answer about what people have.
sweet	I eat lunch every day.	bell, doll, tall	ask and answer about what people have. name sweet and salty food.
Chips are salty. Chocolate is sweet.	I eat dinner every day.	van, vet	in and street and saily lood.
Around the World: Special food	I eat salad for lunch every day.	we, web, win	
pirthday, candy, pie, (seaweed) soup Art: Kites	Share your toys.	qu, x, y	name toys.
bird, butterfly, dragon, fish	Sharing is fun!	quack, quick	say where something is.
This kite looks like a fish. It's green.	Here's my car. Let's share.	box, fox, ox, six	talk about sharing my toys.
Around the World: Favorite toys	Okay. Thank you!	yell, yes, yum	
Physical Education: Playground games	Take care of your body.	ss, z, zz	talk about actions and what I like/don't like.
climb, hide and seek, hop, hopscotch, tag	Get enough exercise.	kiss, mess, miss	talk about games children play.
Let's play hide and seek.	Get enough sleep.	zap, zip	say how I take care of my body.
Around the World: The same game	Get enough food and drink.	buzz, fizz, jazz	, , , , , , , , , , , , , , , , , , , ,
paper, player, rock, scissors, win			



Listen and sing. Then look at 1 and find.



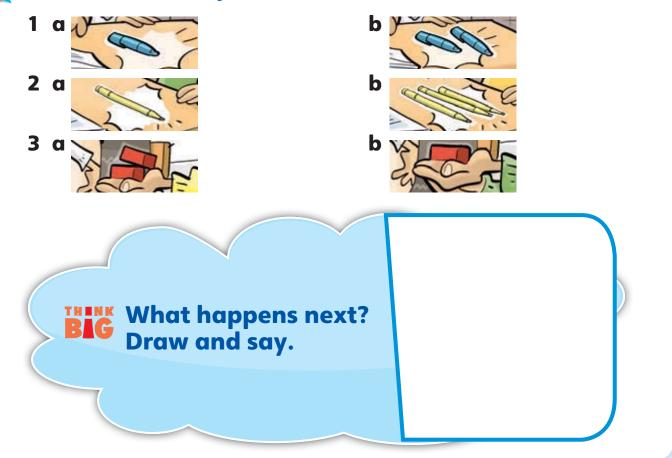
Story

Listen and read. What colour is the marker pen?

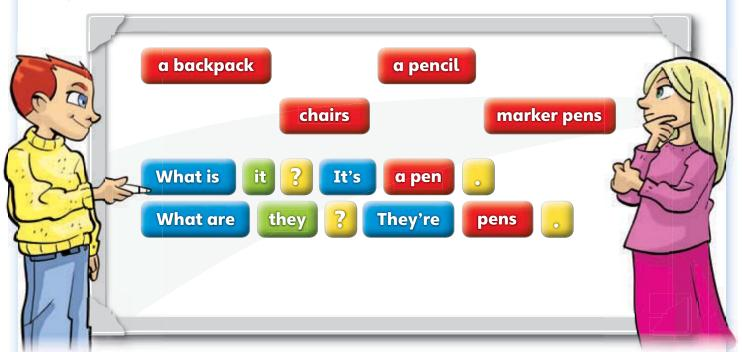




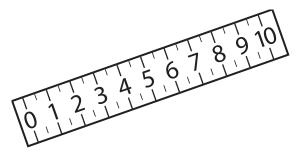
8 Look at the story. Then circle.



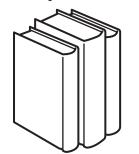
(1) Listen. Help Tim and Jane make sentences.



10 Circle and colour. Then circle and draw.




1 What is it? / What are they? They're rulers. / It's a ruler. It's blue. / They're blue.



3 What is it? / What are they? They're books. / It's a book. It's yellow. / They're yellow.

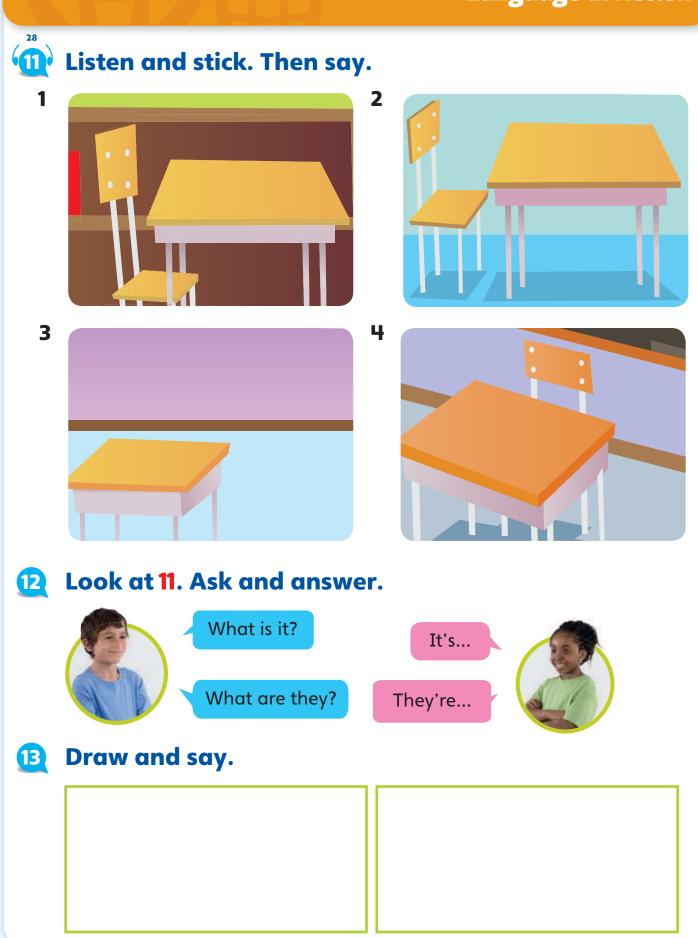




2 What are they? / What is it? It's a desk. / They're desks. It's red. / They're red.

4 What is it? / What are they? They're rubbers. / It's a rubber. It's brown. / They're brown.

Language in Action



Content Connection Maths



Look, listen and repeat. Then say.



1 pencil case

Luke

Emma

Ahmed



2 tablet



3 pencil . sharpener

a



4 notebook

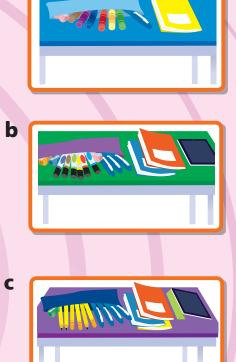
I've got a...



1 I've got a tablet, three notebooks and a green pencil sharpener.

2 I've got a yellow notebook and a pink pencil sharpener. My pencil case is blue.

3 I've got two notebooks and a tablet. My pencil case is purple.



TH INK How many...? Say.



16 Look at **15**. Count and write.

	pencil sharpener	notebook	pen
Luke			
Emma			
Ahmed			

Do a class survey. 17

	Me	
pencils		
notebooks		
rubbers		

How many pencils have you got?

I've got seven pencils.

PROJECT

Make a My Pencil Case poster. Then present it to 18 the class.



Grammar Look, listen and repeat. 2 1 3 Stand up! Sit down! Look! 4 6 5 Don't talk! Don't run! Don't eat! Stand up! Don't talk! Sit down! Don't run!



Look!

a Put up your hand!

b Sit down!

Don't eat!

c Don't clap your hands!

d Don't close your book!

X

1

X

X

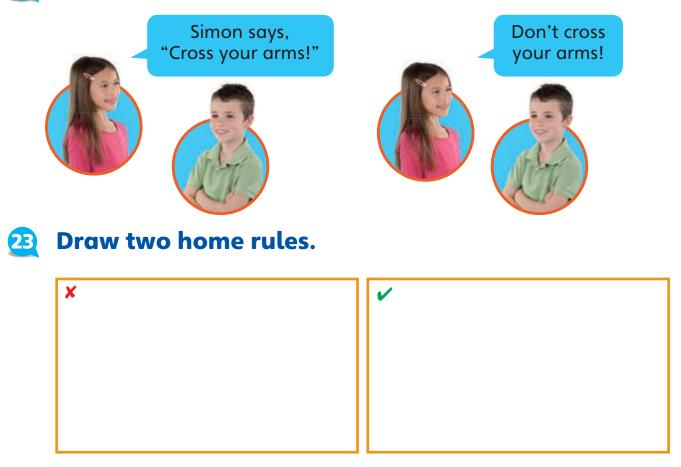
1





- 1 Talk / Don't talk in class.
- 2 Listen / Don't listen to your teacher. 🗸
- **3 Look / Don't look** at the board.
- **4 Eat / Don't eat** in class.
- **5 Run / Don't run** in class.
- 6 Do / Don't do your homework.

22 Play the game.



Culture Connection Around the World





Africa



2 The United States of America



3 China

Listen and read. Then match.

In the United States of America, I've got a big classroom. My desk is small and my chair is small, too. I've got a pencil case and I've got marker pens, pencils and crayons. I've got a rubber and a ruler, too.

2

My classroom in China is big. My desk is big, too. I've got a pen and a notebook. I've got a tablet and a green pencil sharpener.

3

This is my classroom in Africa. It's small. I've got a small desk. I've got a black backpack and a yellow pencil. I've got notebooks, too.







26 Look at 25. Read and ✓.

	Africa	China	U.S.A.
black backpack			
tablet			
big desk			
small desk			
big classroom			
notebook			
yellow pencil			

27 What have you got on your desk? Draw and say.

