B1
PRELIMINARY

FORMULA

FOR EXAM SUCCESS

EXAM TRAINER

with key

and Interactive eBook






Jacky Newbrook

CONTENTS

READING						
Part 1 Multiple choice (short texts)	Part 2 Multiple matching	Part 3 Multiple choice				
Practice task p7 Strategies and skills pp8–9 Time expressions p8 Understanding the main message pp8–9 The language of signs p9 Giving permission and giving orders p9 Exam task pp10–11	Practice task p12 Strategies and skills pp13–15 Understanding what someone wants, likes or needs p13 Matching words and ideas pp13–14 Identifying information that is not relevant pp14–15 Exam task pp16–17	Practice task p18 Strategies and skills pp19–21 Identifying attitude and opinion p19 Understanding global meaning p20 Reading for detailed comprehension p20 Identifying the writer's purpose p21 Exam task pp22–23				
WRITING						
Part 1 Email	Part 2 Article	Part 2 Story				
Practice task p39 Strategies and skills pp40–42 Describing what you like, dislike, want and prefer p40 Responding to an invitation p40 Making suggestions p40 Giving reasons p40 Including relevant information p41 Organising your answer p41 Using appropriate language p42 Exam task p42	Practice task p43 Strategies and skills pp44–46 Getting the right style p44 Linking ideas pp44–45 Editing your work p45 Starting and ending an article pp45–46 Giving personal opinions and reasons p46 Including relevant information p46 Exam task p46	Practice task p47 Strategies and skills pp48–50 Ordering events in a story pp48–49 Using descriptive language p49 Planning a story p50 Ending your story p50 Adding a title p50 Exam task p50				
LISTENING						
Part 1 Multiple choice (pictures)	Part 2 Multiple choice	Part 3 Sentence completion				
Practice task pp51–52 Strategies and skills pp53–55 Predicting what you will hear pp53–54 Listening for specific information p54 Understanding distraction p55 Exam task pp56–57	Practice task p58 Strategies and skills pp59–61 Identifying a speaker's attitude pp59–60 Listening for agreement or disagreement p60 Identifying a speaker's feelings p61 Understanding functions/purpose p61 Exam task pp62–63	Practice task p64 Strategies and skills pp65–66 Listening for figures p65 Listening for spelling p65 Identifying the kind of information you need p65 Identifying incorrect answers pp65–66 Checking grammar p66 Exam task p67				
SPEAKING						
Part 1 Introduction Practice task p72 Strategies and skills pp73–74 Answering questions p73 Giving reasons p73 Adding information to your answer pp73–74 Using interesting language p74 Asking the examiner to repeat p74 Exam task p74 B1 PRELIMINARY PRACTICE EXAM	Part 2 Individual long turn (photo) Practice task p75 Strategies and skills pp76–80 Speaking fluently pp76–78 Linking ideas p79 What to describe/giving a description p80 Exam task p81	Part 3 Collaborative task Practice task p82 Strategies and skills pp83–84 Making suggestions and recommendations p83 Asking for opinions p83 Agreeing and disagreeing p84 Discussing and making a decision p84 Exam task p85				
Reading	Writing	Listening				
Part 1 Multiple choice (short texts) pp88–89 Part 2 Multiple matching pp90–91 Part 3 Multiple choice pp92–93 Part 4 Gapped text pp94–95 Part 5 Multiple-choice cloze p96 Part 6 Open cloze p97	Part 1 Email p98 Part 2 Article or Story p99	Part 1 Multiple choice (pictures) pp100–101 Part 2 Multiple choice pp102–103 Part 3 Sentence completion p104 Part 4 Multiple choice p105				

AUDIOSCRIPTS pp111–124 ANSWER KEY pp125–140 **B1 PRELIMINARY EXAM OVERVIEW** p141 **WELL-BEING: MINDFULNESS FOR EXAMS** pp142–143

Part 4 Gapped text	Part 5 Multiple-choice cloze	Part 6 Open cloze
Practice task p24 Strategies and skills pp25–27 Pronoun references p25 General points and supporting information pp26–27 Checking text coherence p27 Exam task pp28–29	Practice task p30 Strategies and skills pp31–33 Verb phrases p31 Prepositional phrases p31 Verbs related to clothes and other verb collocations pp32–33 Easily confused words p33 Phrasal verbs p33 Exam task p34	Practice task p35 Strategies and skills pp36–37 Relative clauses p36 Articles and quantifiers p36 Comparing pp36–37 Future forms p37 Linking words and expressions p37 Exam task p38
Part 4 Multiple choice		
Practice task p68 Strategies and skills pp69–70 Listening for opinions p69 Identifying reasons p69 Identifying the main idea p69 Recognising distractors p70 Exam task p71		
Part 4 Discussion Practice task p86 Strategies and skills p87 Describing opinions, likes and dislikes p87 Giving examples and personal experiences p87 Giving reasons p87 Exam task p87		
Speaking Part 1 Introduction p106 Part 2 Individual long turn pp107–108 Part 3 Collaborative task p109 Part 4 Discussion p110		




mini exam PRACTICE TASK, which is a reduced version of what you will find in the actual B1 Preliminary exam.

The TEACH section provides detailed practice of the strategies and skills required to perform well in the exam part. You are guided through in a systematic, step-by-step way, building on each skill as you progress.


READING - Part 6 Open cloze



The practice task is followed by a series of 'How did you do?' questions that encourage you to reflect on how you performed.



In Reading and Listening exam parts, you can find optional Speaking boost tasks. These provide questions to prompt speaking practice in class, or individually at home, to help develop your communicative skills.



Each strategy, skill or language focus is clearly labelled, and there is a variety of exercise types throughout.

There are TIP boxes which give targeted advice on how to approach the particular exam part.

All the full exam tasks are clearly flagged like this in every exam paper and part.

5 I promise I'll being there on time tomorrow! 6 I going to study tonight so I can't come to the cinema after all.

The train leaves at ten o'clock so don't be late! I'll helping you with your computer problem if you like.

The final TEST section is a full-length B1 Preliminary exam task. This provides an opportunity to put the strategies and skills you have studied into practice. You should apply the strategies and skills that you have practised when you do the task to perform well. Completing the full exam task also gives you valuable experience of the kind of task you can expect to find in the Cambridge B1 Preliminary exam.

An Answer Key for all tasks is provided, either in the back of your book or via the Digital resources.

All audioscripts are printed in the back of the book.

READING - Part 6 Open cloze

For each question, write the correct answer. Write one word for each gap

Why are extreme sports popular? Extreme sports like free climbing or big wave surfing seem to be thrilling and, in comparison, more traditional sports (1) as golf or tennis may seem rather boring. But why are they becoming so popular?

The reason seems obvious - people want excitement and some find this by doing extreme leisure activities like bungee jumping. But this explanation is not (2) whole truth for people who take extreme sports very seriously. These people are real athletes (3) train hard, prepare well and are experts in their chosen sport.

is the explanation for the increasing interest in extreme sports? Solo rock climbers speak (5) using all their senses as they climb – hearing every tiny sound and feeling every movement around them. They describe it as an unusual and positive experience. So it's (6) the excitement or the danger that makes them do it but the feeling of being alive.



What is Formula?

Formula is a brand-new exam preparation course that provides teachers and learners with unrivalled flexibility in exam training. The course offers complete and extensive preparation for the Cambridge B1 Preliminary, B2 First and C1 Advanced exams. The core materials provide thorough, step-by-step targeted exam training, helping learners to develop a deeper understanding of the strategies and skills needed to succeed. Comprehensive practice of these skills and strategies for each exam task type is systematically provided through engaging, contemporary topics.

The course comprises two core components: the **Coursebook** and the **Exam Trainer**. These can be used as stand-alone components, or together, depending on the learning environment.

Both course components are suitable for the standard and 'For Schools' versions of the Cambridge English exams.

What is the *Formula B1 Preliminary* Exam Trainer?

The *Formula B1 Preliminary Exam Trainer* is specially designed to maximise your chances of success in the Cambridge B1 Preliminary or B1 Preliminary for Schools examinations.

It can work either as a standalone component or in combination with the *Formula B1 Preliminary Coursebook*. Its structure follows the Cambridge B1 Preliminary exam, working systematically through each Paper and Part, from Reading Part 1 to Speaking Part 4. Each Paper is introduced with a detailed overview of the exam task format, followed by a 'Test, Teach, Test' approach, to improve understanding and performance.

The Test, Teach, Test approach

TEST: A mini 'practice task' that reflects the Cambridge B1 Preliminary exam task for that Part, with a 'How did you do?' reflection activity. This helps learners familiarise themselves with the task type and quickly highlights any obvious focus for improving performance.

TEACH: An extensive series of explanations, tips and targeted tasks to practise the strategies and skills for improving performance in the exam. The skills are organised in priority order, so students with little time know which sections to focus on first to gain maximum effect.

TEST: A full-length, authentic-style exam task to put the exam training to the test, with a full, 'smart' answer key.

At the back of the Exam Trainer there is also a full, authentic-style Cambridge B1 Preliminary exam, with accompanying audio. We advise that this exam is taken under exam conditions when the training phase is complete.

All audio for the Exam Trainer is available via the App and Digital resources. The audio is available for download so you can save it to your device to listen offline.

How can I use the *Formula* B1 Preliminary Exam Trainer?

The *Formula* B1 Preliminary Exam Trainer is a flexible component and can be used effectively in a number of different learning environments. Here are some typical situations:

You are studying for the Cambridge B1 Preliminary exam with other students in a classroom scenario, probably over an academic year.

You are using the *Formula B1 Preliminary Coursebook* in class. Sometimes you will also do the related exercises or even a whole exam part from the *Formula B1 Preliminary Exam Trainer* in class, though your teacher will ask you to do exercises from it at home as well. You will use the entire *Exam Trainer* or you will use it selectively, depending on your needs and the time available.

You have already completed a Cambridge B1 Preliminary exam course or general B1-level English course. You are enrolled on an intensive exam preparation course with other students to do targeted exam practice.

You may have already worked though the *Formula* B1

Preliminary Coursebook or perhaps another Cambridge
B1 Preliminary coursebook. You will use the *Formula* B1

Preliminary Exam Trainer in class to give you a concentrated and highly focused short exam course. This will provide systematic, teacher-led exam training paper by paper, with Speaking boosts for communicative activities in class. You may focus on the exam sections in class, and the skills and strategies at home, or the reverse. There is also a full, authentic-style Practice Exam included in the title, which you can sit under exam conditions prior to taking the exam.

You only have a short time available to prepare for the Cambridge B1 Preliminary exam and are not enrolled in an exam preparation course.

You have been attending general English classes and your level of English is already nearing Cambridge B1 Preliminary exam standard. You now need targeted exam skills practice. You will use the *Formula B1 Preliminary Exam Trainer* independently to work through each of the exam papers in order, so that you are familiar with the exam tasks and equipped with key strategies for improving your performance. The Speaking boost sections provide valuable speaking practice and the full, authentic-style Practice Exam can be sat under exam conditions prior to taking the exam.

You only have a short time available and are preparing for the Cambridge B1 Preliminary exam on your own.

Maybe you are not attending English classes at present but wish to take the Cambridge B1 Preliminary exam and prepare for it independently. You will use the *Formula B1 Preliminary Exam Trainer* independently to work through each of the exam papers in order, so that you are familiar with the exam tasks and equipped with key strategies for improving your performance. The Speaking boost sections provide valuable speaking practice and the full, authentic-style Practice Exam can be sat under exam conditions prior to taking the exam.

ABOUT THE TASK

- In Reading Part 1, you read five short texts on different topics. These texts are taken from real-world situations, including signs, notices, messages, emails and so on.
- You identify the meaning of the text.

- Each question has three multiple-choice options (A, B and C) for you to choose from.
- You choose the option that is most similar in meaning to the text.

Practice task

1 For each question, choose the correct answer.

1

No noise between 11 p.m. and 7 a.m. Please come and go quietly during this time so you don't annoy other people.

- A Be quiet if you are moving about late at night.
- B You can't come in after 11 p.m.
- Don't make a noise after 7 in the morning.

2

Bicycle for sale. One owner, hardly used, only £200. Also two helmets, prices to be discussed.

- A The bicycle and helmets cost £200.
- The bicycle can be bought without the helmets.
- c The bicycle has been used a lot so is cheap.

Al, I've ordered a new computer game from the shop in town. I've already paid for it, so could you pick it up when you're there tomorrow?

- A Jan wants Al to go to town the next day to order a computer game.
- Jan wants to give some money to Al to buy a computer game.
- **C** Jan wants Al to collect a computer game the next day.

A scarf was left in the lecture hall and is now at reception. if you've lost one, please come to collect it.

- A Go to reception if you've found a scarf anywhere.
- B There's a scarf missing from the lecture hall.
- **C** Anyone looking for a scarf should go to reception.

How did you do?

- Check your answers.
- Look at Ex 1 question 1. Answer the questions below.
- What is it?

A an advertisement B a notice C an email

Where might you see it?

A a library

- **B** a block of flats
- a swimming pool

- 3 Look at option A.
 - A Does it mention 11 p.m.?
 - B Does it mention being able to come in or go out at night?
- **4** Look at option B.
 - A Does it mention people who live there?
 - **B** Does it mention residents making a noise themselves?
- **5** Look at option C.
 - A Does it ask you to be quiet?
 - B Does it mention night time?
- Look at Ex 1 question 2. Answer the questions below.
- What is it?

A a text

- **B** an advertisement
- c an email

2 Where might you see it?

A a newspaper

- B a computer Look at option A.
- C a mobile phone

- - A Does it mention how much the bicycle cost originally?
 - B Does it mention how to buy the bicycle?
- 4 Look at option B.
 - A Does it mention the cost of the bicycle itself?
 - B Does it mention that you can buy the bicycle and helmets separately?
 - 5 Look at option C.
 - A Does it say that the bicycle was ridden a lot?
 - **B** Does it say the bicycle is cheap?
 - 5 Look at Ex 1 question 3. Answer the questions below.
 - 1 A Who wrote the text message?
 - B Who received the text message?
 - 2 A Who ordered the computer game?
 - **B** Who is going into town?
- Look at Ex 1 question 4. Are the statements below true or false?
- The scarf has been lost.
- The scarf is now in the lecture hall.
- The scarf is now at reception.
- We know who the scarf belongs to.
- The owner of the scarf needs to go to reception.

Strategies and skills

Time expressions

TIP: Signs and short messages often mention specific times or periods of time. It's important to understand time expressions in order to understand the meaning correctly.

1 Which option (A or B) has the same meaning as the original sentence?

- 1 The lesson will continue until 3 p.m.
 - A The lesson will finish at 3 p.m.
 - B The lesson will finish before 3 p.m.
- 2 Don't enter the room until you see a green light.
 - A You can enter the room after you see a green light.
 - B You can enter the room before there is a green light.
- 3 You should arrive by 5 p.m. at the latest.
 - A You can arrive after 5 p.m.
 - **B** You can arrive any time up to 5 p.m.
- 4 The shop is open between 9 a.m. and 5 p.m. every day.
 - A The shop closes at 5 p.m.
 - B The shop opens before 9 a.m.
- 5 The bus is due to arrive in ten minutes.
 - A The bus won't arrive after ten minutes.
 - B The bus will not arrive until ten minutes have passed.
- 6 You must not use phones during the performance.
 - A You can use phones when the performance is happening.
 - **B** You can use phones before and after the performance.

Complete the sentences with the time expressions in the box.

	at the latest before between by dearliest in advance until while	lue	during		
1	The surgery is open8 a.	m. a	and 5 p.m	١.	
2	Tickets will go on sale on 1st March at the _				
3	Your final payment for the holiday is be paid on 20th May.			tc	
4	Wait your name is called approaching the reception area.	d be	fore		
5	Taking photographs the is strictly forbidden.	pe	rformanc	е	
6	Switch off all mobile phonesconcert is in progress.		_the		
7	Please return all application forms by Friday to enter the competition.				
8	You can buy tickets onlin	ne.			
9	The cinema will open 30 minutesthe film starts.				
10	The show will be finished	10) p.m.		

SPEAKING BOOST

Discuss or answer.

- 1 Think about a typical weekday or weekend for you. What things do you do at certain times of the day?
- 2 Imagine your ideal holiday. Say what you do in the mornings, afternoons and evenings.

Understanding the main message

TIP: Think about what the purpose and main message of each text is and where you might see it. This helps you to use the context when you think about the meaning.

3 For each statement, choose the correct ending.

- 1 A sign
 - A gives personal information to a friend.
 - **B** gives information to the public in a public place.
- 2 An advertisement
 - A tells people about a product they can buy.
 - B tells people what they can and can't do.
- 3 An instruction
 - A tells people what to do or how to do it.
 - **B** describes something that is happening.
- 4 A notice
 - A explains a product and says how much it costs.
 - **B** is often temporary and gives specific information about a situation.
- 5 A personal message
 - A is usually written in informal language from one person to another.
 - **B** is the same as a formal letter to a company.

4 Choose the correct context for each sentence.

- 1 Please keep off the grass. sign / advertisement
- 2 Complete the form using black ink. instruction / email
- 3 Please close the door quietly after leaving the building. notice / text message
- 4 Take one tablet a day with food. text message / instruction from doctor
- 5 I'll be late tonight so go ahead and have dinner without me. notice / personal message
- 6 Ball games are not allowed in the park. advertisement / sign
- 7 All bread is on special offer this week - only £1 from Jones the Baker! instruction / advertisement
- 8 Everyone must report to the reception desk on the ground floor on arrival. **email / sign**



5 Match the personal messages with the functions in the box.

complaining about something
describing something explaining something
giving an instruction giving an invitation
making an offer making a request
recommending something
reminding someone of something
suggesting something

- 1 Hi! Could you put the milk in the fridge when you get home, please? I forgot to do it.
- 2 You must arrive before 6 p.m., as the doors close at 6.15 p.m.
- 3 I'm sorry but I'll be late tonight because the train was cancelled.
- 4 I can collect the book from the library if you like I'm going past there this afternoon.
- 5 Don't forget to buy the bread on your way home.
- **6** Why don't you come round on Sunday? We can have lunch together.
- 7 The shirt I bought Peter for his birthday was blue with small yellow stripes.
- 8 I went shopping yesterday but the traffic was terrible!
- 9 We haven't decided what to do tomorrow why don't we play tennis?
- 10 That was such a great film I think you should definitely see it. You'll love it!

6 What is the function of each sign? Choose A or B.

- 1 Please enter using the right-hand door.
 - A explaining how to use the right-hand door
 - B asking you to use the right-hand door
- 2 Do not ride bikes on the pavement.
 - A telling you where you are not allowed to ride
 - B suggesting where you can ride bikes
- 3 The 35 bus has been cancelled.
 - A complaining about the bus service
 - B giving information about the bus service
- 4 Please pay for your food when you order it.
- A describing how you pay for your food
 - B giving an instruction about paying for your food
- 5 Don't go to the departure gate until your flight is announced.
 - A asking you to go to the departure gate now
 - B reminding you not to go to the departure gate too early
- **6** Turn off all mobile phones during the performance.
 - A instructing you to turn off your phone
 - B suggesting when you can use your phone

The language of signs

TIP: When you read signs, they may have some words missing but you can still work out their meaning.

Signs are often expressed in the shortest way possible, so they leave out words such as articles or verbs.

Replace the words left out from the signs below using the words and phrases in the box. There may be more than one possible answer.



	а	are	has been	is	is to be used	the	there are	will
1	Please don't block entrance.							
2	Cars parked here without permit will be removed.							
3	This recycling bin for paper only.							
4	The 4.30 train delayed by 30 minutes by a signal failure.							
5	Orders received by next Friday get a 10 percent discount.						ıt.	
6	The library now closed until Wednesday morning.							
7	Temporary speed limits in place for 3 kilometres.							
8	All c	akes	now on sal	e at	reduced prices	•		

Giving permission and giving orders

8 Complete the sentences with the words in the box.

allowed available can have must not provided unless

a member.

1	Youto sha discount.	now an ID card if you	want to get
2	Tickets are	online or at the bo	x office.
3	Youonly the museum.	use cameras in selec	ted parts of
4	Cycling is only	on the marked	paths.
5	Please put all litter in the b	ins	near the exit.
6	Cameras	not be used in the th	eatre.
7	Ball games are	allowed anywł	nere in the park.
8	You can't use the sports ce	ntre	_you are

For each question, choose the correct answer.

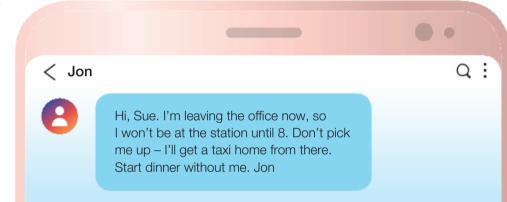
1



Free parking from 6 p.m. to 8 a.m., and on Sundays. At all other times, buy a ticket at the machine or text 00885.

- A You can only park when you buy a ticket.
- **B** It's not necessary to buy a ticket every day.
- **c** There is only one way to buy a ticket.

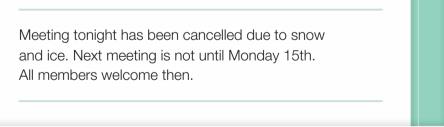
2



Jon wants Sue to

- A begin eating before he gets home.
- B meet him at the office after 8.
- **c** come to collect him from the station.

3



- A The next meeting will take place sometime before Monday 15th.
- **B** All members have to attend the next meeting unless it snows.
- **C** The weather is too bad for tonight's meeting to take place.

4

Pay for James Wilson's latest book in-store or online to get it as soon as it's published.
Other books half price.

- A You can buy all new books at a discount.
- **B** You can order the new book now.
- **C** You can only buy the new book online.

5

From: Jack Subject: Concert tickets

Hi Andy,

I've checked the ticket prices on the concert website and they're expensive. I'd rather see if there's a special offer on another site. I don't want to pay too much.

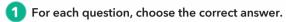
Jack

- A Jack is hoping that the tickets will be cheaper elsewhere.
- **B** Jack is suggesting that he will have to pay a lot for the tickets.
- **C** Jack is asking Andy to buy tickets for him for the concert.

ABOUT THE TASK

- In Reading Part 2, there are eight short texts. These texts are all on the same topic and have similar information and ideas.
- Some examples of the topics for the short texts might be holidays, courses, reviews of films and so on.
- You are given information about five different people who are all interested in the topics of the eight short texts.
- You match the information given in the texts with the appropriate person. There are three texts that don't match any of the people.
- There is one mark for each correct answer.

Practice task



The people below want to visit a place near the sea.

There are descriptions of five places near the sea.

Decide which place would be most suitable for the people below.

1 Crista is keen on photography and would like to take photographs of wildlife. She loves walking by the sea, and hopes to find cheap accommodation with sea views.



2 Francesco is planning to swim in the sea and stay in a hotel on cliffs overlooking the ocean. He's also interested in finding out about how the town developed in the past.



A Freshwater

If you're looking for water sports, this is the perfect place, and it's perfectly safe for all ages. There are other sports available, too, including tennis and badminton. There's live entertainment in the local theatre every night and an excellent museum for anyone interested in history. Our good-quality hotels provide luxury and the opportunity to relax.

B Marineville

The water here is perfect for swimmers, so why not improve your diving skills with our experienced instructors? Our hotels have high standards, but are not expensive, and they're situated on the cliffs with fantastic sea views. There's a fireworks display on the beach once a month, too. For historians, information on the area can be found in the museum.

C Stevton

This is the place to come if you're a keen photographer of landscapes as the views of the mountains behind the town are amazing. Why not stay in a hostel up there for a change? You can walk or cycle and enjoy the fresh air. For a special meal, try one of the mountain restaurants with amazing beef dishes.

D Oldquay

Visitors love the views of birds from the cliffs, and if you're lucky, you can see dolphins, too. Make sure you have your camera so you can take that special picture of them. There are marked paths for walking or cycling. Anyone wanting to save money can stay on the campsite overlooking the sea and enjoy a barbecue. Why not have a swim, too?

How did you do?

- Check your answers.
- 3 Look at the highlighted parts in the text about Oldquay in Ex 1.

 Match these with one of the two people. Check the answer.
- 4 Look at the description of Francesco in Ex 1. Tick the three things he wants.
 - swimming
 - a hotel with a sea view
 - fish restaurants
 - local history
 - evening concerts
- 5 Underline the relevant parts of the text about Marineville that match the things Francesco wants.

Strategies and skills

Understanding what someone wants, likes or needs

TIP: Underline the important information about each person. This helps you remember what you're looking for in the texts.

It's important to identify what each person likes, prefers, needs or doesn't want so you can match them with the right text.

- 1 Read the information about five people who are going to spend a weekend in the countryside. Underline the words that tell you what each person likes, dislikes, prefers or needs.
- 1 Jo loves spending time by lakes and mountains and is fascinated by plants and flowers. She can't afford to stay in a hotel so she is looking for a cheap hostel.
- 2 Ali is keen on seeing local wildlife, especially wildlife that lives in forests. He only likes exploring on his own, and taking photographs.
- 3 Clara loves being in the countryside but is afraid of high places. She prefers to stay in good-quality large hotels but hates being in crowds.
- 4 Leo would like to go camping because he loves being in the fresh air. He dislikes hotels and loves barbecues. He doesn't want to use a car and tries to cycle everywhere.
- 5 Ella is interested in joining a trip to a large national park. She wants to learn about wildlife so she needs a guide. She's happy to travel by bus but would like to spend time on foot in the forest.
- 2 Are the following statements true or false? Correct those that are false.
- 1 Jo is interested in animals.
- 2 Ali would enjoy being part of a group.
- 3 Clara doesn't mind paying extra for better accommodation.
- 4 Leo enjoys cooking outside.
- 5 Ella only wants to get around by bus.
- 3 Look at all the descriptions again. Which person
- 1 doesn't like being in the mountains?
- 2 hopes to do some walking?
- 3 likes to spend as much time as possible outside?
- 4 needs to take a camera?
- 5 hasn't got much money?
- 6 wants to avoid driving?
- 7 is keen to go with an expert?
- 8 doesn't want to be in a tour group?
- 9 is unhappy in a large group?
- 10 likes to be near water?



SPEAKING BOOST

Discuss or answer.

- 1 Describe your favourite place and why it is special to you.
- **2** What's the best way to travel around a city when you visit? Give reasons.

Matching words and ideas

TIP: You may not see the same words in the profiles of the people and in the descriptions. Think about the exact meaning of each one.

The profiles of the people are often written in quite a general way. The information in the descriptions is more specific and includes details that help you match the description with the right person.

- 4 Match the general profile information (1-10) with the details (A-J).
- 1 Andi wants to do different sports.
- 2 Helen likes to get away from her busy city life.
- **3** Gina enjoys films.
- 4 Ali wants to buy a new book.
- 5 Sue wants to get fit.
- 6 Angel enjoys cycling.
- 7 Max would like to eat different types of food.
- 8 Maria wants to learn more about art.
- 9 Izner is disappointed with his photographs.
- 10 Isabel wants to stay in nice accommodation.
- A You'll have the choice of five large screens as well as a café.
- B Our cosy rooms are clean and comfortable.
- C Here you can choose from the latest best-sellers.
- **D** There are tennis courts and hockey pitches in the town.
- **E** There's a gym with various classes you can join for a fee.
- **F** Why not take a relaxing walk in the countryside?
- **G** We will study the work of people like Picasso.
- H The local restaurants serve dishes from all over the world.
- I There are bikes for hire near the museum.
- J After our course you'll take better pictures.

READING - Part 2 Multiple matching

- 5 Read the profiles of two people who both want to have a winter holiday. What general information do you know about each person? Underline it.
- 1 Peter loves speed! His favourite sport is skiing but he's also good at skating. He has just started rock climbing and wants to learn more about it with experts. He can only afford to stay in a cheap hotel.
- 2 Jane isn't keen on exercise although she enjoys swimming. She likes the mountains because there, she can forget any stress in her life. She wants places to go in the evenings and likes buying things for friends.
- 6 Here are some details about things that are important for people who want a winter holiday. Match the details with Peter or Jane. There are two ideas you don't need to use.
- 1 There's a bus between different mountain resorts every day.
- 2 There are lessons with experienced climbing instructors.
- 3 Relax and enjoy the clean air of the mountains!
- 4 There are many places for meeting friends at the end of the day.
- 5 An indoor skating rink is open every day.
- 6 You can borrow equipment from the hotel reception.
- 7 Take part in races down the mountain slopes!
- 8 Enjoy the big indoor pool, which is open to everyone.
- **9** There are plenty of places to buy clothes and gifts.
- 10 The hotels are not expensive.
- Complete the full descriptions of the best holidays for Jane and Peter using the words in the box.
 Which one is for Jane and which one is for Peter?

cheaper experienced pool races restaurants school shopping centre skating souvenirs theatre

Hotels here are (1) than in other resorts. Skiers can take part in (2) every Friday. There's no entry fee and everyone's welcome - as long as you're good! Alternatively, you can go (3) . We've just opened a climbing (4) so if you've never tried it before, why not come along? Our instructors are all very (5)

You don't have to ski to enjoy this beautiful mountain town in the winter. There are cafés and (6) where you can relax with friends at the end of the day and there's even a (7) with regular shows. If you're keen on swimming, there's a large indoor (8) and a (9) where you can find lovely gifts and (10)

Identifying information that is not relevant

You should always choose the correct description for each person by deciding what that person wants or likes. However, if you are not sure, it can also be useful to identify information that is not relevant.

- 8 The people below all want to join a dance class. Read their profiles and choose the correct answer in each option.
 - 1 Ayesha wants to join a class that includes ballet and hip hop, although she's not interested in jazz. She would like to see some dance performances and take some dance exams.
 - 2 Hari can only attend classes in the evenings and is interested in modern dance and jazz. He wants to learn more about famous dancers.
 - **3** Maria wants to learn about music as well as dance. She is hoping that the classes will help her to keep fit and she's hoping to take part in some performances on stage.
- 1 What does Ayesha want to do? B some modern dance C both A ballet A watch dance shows B take part in them **c** both **B** not take exams **c** have fun A take exams 2 What does Hari want to do? A have classes in the B have classes in the C both eveninas morninas A learn ballet B learn modern dance C learn both A find out about B meet other dancers C both famous dancers
- What does Maria want to do?A learn about music B learn about dance

A keep fit B get stronger C both A perform in a show B watch a show C both

C both

READING - Part 2 Multiple matching

- Answer the questions below about Text A in Ex 10.
- 1 Look the information about Ayesha. Does Text A mention any of the things she wants? If so, underline them.
- 2 Look at the information about Hari. Does Text A mention any of the things he wants? If so, underline them.
- 3 Look at the information about Maria. Does Text A mention any of the things she wants? If so, underline them.
- 4 Does Text A match any person completely?

TIP: If Text A does not give you all the information you need about one person or there is information in Text A that you have not underlined, then that information is not relevant so you can move on. The text you choose must match all the information in the profile of the person.

10 Text A does not match any of the three people. Now read texts B-E and decide which dance class would be most suitable for each person.

A All About Dance

Have you ever wanted to learn modern dance? If so, these are the classes for you! Spend your Wednesday mornings in our school in the town centre and you'll feel healthier and happier for it. Although we don't enter students for any tests or put on any shows, the standard is very high and everyone has a good time.

B Top Dance Studio

We are proud that some well-known dancers started their careers in our studio and they have become role models for our younger students. Some return and give talks about themselves and their careers and even teach some classes. We are only able to offer ballet classes during the day but classes in all other types of dance begin at 6 p.m.

C Point College

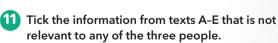
Although our teachers have some experience in all dance forms, our most popular classes are ballet. These classes take place during the day and at weekends and cost £25 for two hours. We often organise trips to watch ballet, usually on Saturday evenings, and all students are welcome because we feel this helps them improve their own dancing technique.

D Ann's Dance Academy

Our classes cover a range of dance types, including modern and more traditional. We want our students to reach the highest standards they can and get some qualifications that will give them confidence and also encourage them to improve. Every month we take students to the theatre to watch a show and we talk about the moves with them in our classes.

E Swan Dance School

Of course dance classes are an excellent way to exercise and keep fit but we believe they are more than that. We teach students how to dance, help them understand what they are dancing to and how that makes them feel. Dance should be enjoyed by people doing it and also by those watching it, so we perform shows regularly. Everyone has the chance to take part.



- cost of classes
- music
- morning classes
- location of school
- exams

